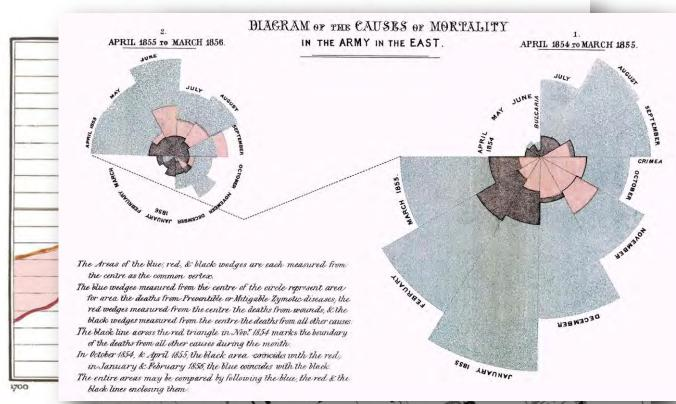
Data Visualisation: Big Data's Best Friend

Andy Cotgreave (@acotgreave) Visual Analytics Trainer, Tableau

Our agenda

- History of data viz
- Why do data visualisation
- The Human Visual System
- Case study
 - Best practices in data visualisation
- Q+A

Data visualisation is not new.

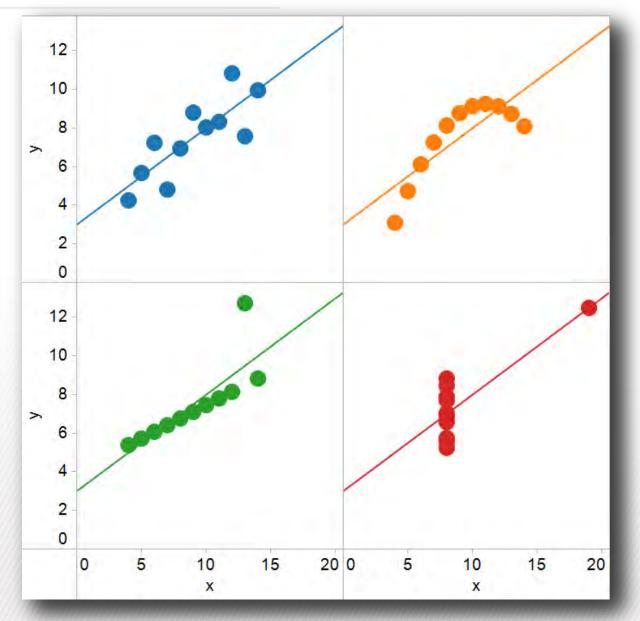


The Bottom Policinal as the denotes it's slope role. by W?

Consider these numbers...

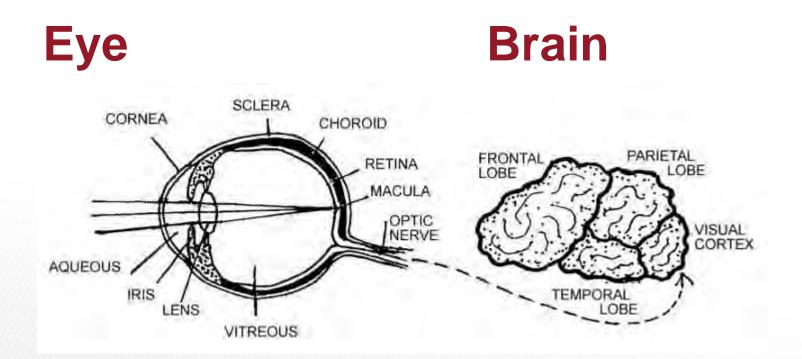
X	У	x	y x y x y
10	8.0	10	Model formula: qu*(x + intercept)
8	7.0	8	Number of modeled observations: 11
13	7.6	13	Number of filtered observations: 0
9	8.8	9	
11	8.3	11	Model degrees of freedom: 2
14	10.0	14	Residual degrees of freedom (DF): 9
6	7.2	6	SSE (sum squared error): 13.7627
	4.3	4	MSE (mean squared error): 1.52919
4	4.3	4	R-Squared: 0.666542
12	10.8	12	Standard error: 1.2366
7	4.8	7	p-value (significance): 0.0021696
5	5.7	5	y=0.5x + 3

Consider these numbers...



The human visual system

The human visual system



From the Texas School for the Blind and Visually Impaired

The human visual system

Features are processed in parallel from every part of the visual field. Millions of features are processed simultaneously. Patterns are built out of features depending on attentional demands. Attentional tuning reinforces those most relevant. Objects most relevant to the task at hand are held in Visual Working Memory. Only between one and three are held at any instant. Objects have both non-visual and visual attributes.

Bottom-up information drives pattern building


Top-down attentional processes reinforce relevant information

What colour is the rabbit?

What colour is the duck?

Snap!

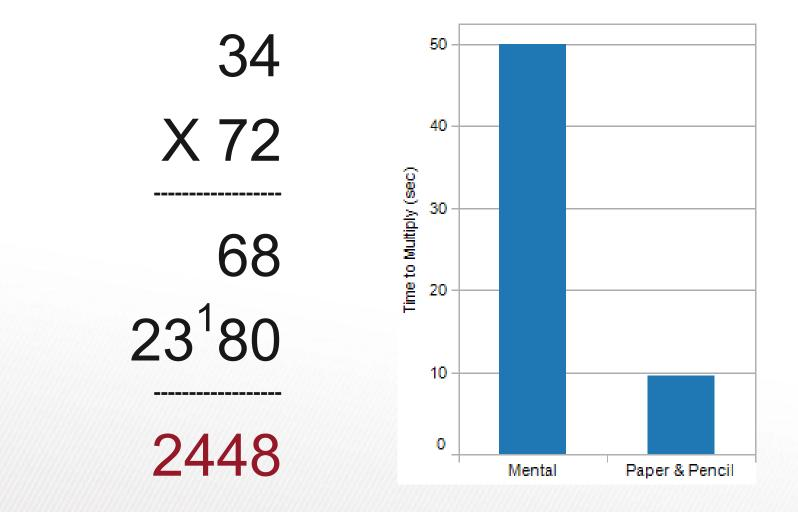




Time for some arithmetic...

34×72

Humans are faster when they use the world



Interruptions can make people slow

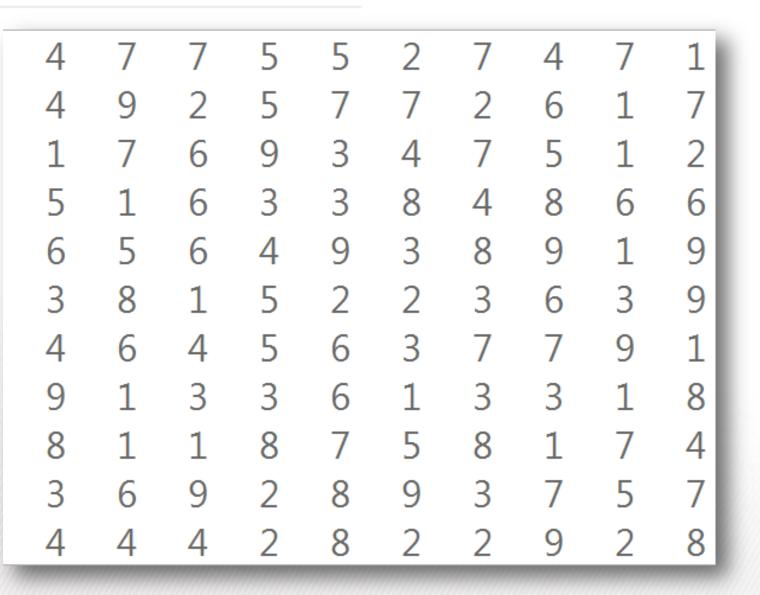


Interruptions can make people slow



... apply this to visual analysis

How many 9s are there?



How many 9s are there?



Who uses the same technique all the time?

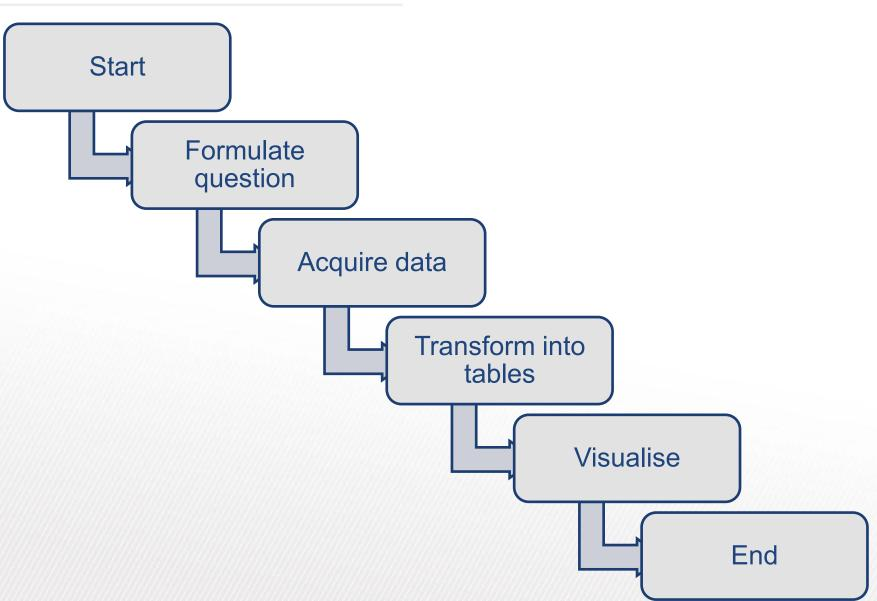
		Market									
		Central		Eas	st	Sout	h	West			
Product T	Product	Sales	Profit	Sales	Profit	Sales	Profit	Sales	Profit		
Coffee	Amaretto	\$14,012	\$5,104	\$2,994	\$1,010			\$9,263	(\$1,224)		
	Columbian	\$28,911	\$8,525	\$47,385	\$27,256	\$21,663	\$8,767	\$30,352	\$11,256		
	Decaf Irish Cream	\$26,157	\$9,635	\$6,262	\$2,726	\$11,596	\$2,935	\$18,233	(\$1,307)		
Espresso	Caffe Latte					\$15,443	\$3,873	\$20,456	\$7,502		
	Caffe Mocha	\$35,218	\$14,642	\$16,646	(\$6,232)	\$14,166	\$5,202	\$18,874	\$4,066		
	Decaf Espresso	\$24,483	\$8,859	\$7,720	\$2,411	\$15,381	\$5,930	\$30,578	\$12,302		
	Regular Espresso			\$24,031	\$10,065						
Herbal Tea	Chamomile	\$36,571	\$14,435	\$2,193	\$764	\$11,183	\$3,178	\$25,631	\$8,854		
	Lemon	\$21,982	\$6,253	\$27,177	\$7,902	\$14,494	\$2,593	\$32,273	\$13,121		
	Mint	\$9,335	\$4,069	\$11,991	(\$2,243)			\$14,384	\$4,328		
Tea	Darjeeling	\$30,284	\$10,769	\$14,094	\$6,500			\$28,773	\$11,784		
	Earl Grey	\$32,883	\$10,334	\$6,507	\$3,404			\$27,382	\$10,426		
	Green Tea	\$5,209	\$1,227	\$11,576	\$5,654			\$16,065	(\$7,112)		

Who uses the same technique all the time?



The Cycle of Visual Analysis

The traditional way





"Reverse your thinking and start with the data"

Jock Mackinlay, Head of Research at Tableau



Demo: Bird Strikes



theguardian

News Sport Comment Culture Business Money Life & style

Environment > Travel and transport >

Risk of bird strikes would make Thames Estuary UK's 'most dangerous airport'

Report warns that the risk of aircraft loss after being hit by birds is higher at proposed site than any other UK airport

Juliette Jowit


guardian.co.uk, Thursday 26 January 2012 10.05 GMT

INCIDENT_DAT -	AIRPORT -	STATE -	SPECIES -	TIME -	HEIGHT 🝷	SPEED 🝷	INDE -	OPID -	OPERATOR -	ATYPE
1/1/1990 CI	NCINNATI/NO KY INTL	КҮ	GULLS				79416	DAL	DELTA AIR LINES	B-757-200
1/7/1990 UI	NKNOWN	AL	UNKNOWN BIRD				79417	EME	METRO EXPRESS	DHC8 DASH 8
1/8/1990 O	RLANDO INTL	FL	GULLS	Day	60	150	53443	USA	US AIRWAYS	B-737-200
1/11/1990 N	EW ORLEANS INTL	LA	ROCK PIGEON	Day	0	140	53703	SWA	SOUTHWEST AIRLINES	B-737-300
1/11/1990 JC	OHN C. TUNE ARPT	TN	WHITE-TAILED DEER	Night	0	100	64040	BUS	BUSINESS	HWKR SD-125
1/19/1990 LC	DUISVILLE INTL ARPT	КҮ	SPARROWS	Day	300	150	52859	UPS	UPS AIRLINES	DC-8
1/19/1990 UI	NKNOWN	CA	UNKNOWN BIRD	Night			79418	PVT	PRIVATELY OWNED	PA-32
1/19/1990 JA	ACK BARSTOW	MI	WHITE-TAILED DEER	Dusk	0		79450	PVT	PRIVATELY OWNED	PA-28
1/20/1990 M	ORRISTOWN MUNI ARPT	NJ	GEESE	Day	0		79419	BUS	BUSINESS	LOCKHD 1329
1/23/1990 ST	F. PAUL DOWNTOWN HOL	MN	WHITE-TAILED DEER	Night	0		79451	USC	AIRNET EXPRESS	LEARJET-25
1/26/1990 KA	ALAMAZOO/BATTLE CREEI	MI	GEESE	Dusk			79420	PVT	PRIVATELY OWNED	AA-5
1/26/1990 UI	NKNOWN		GEESE				79421	PVT	PRIVATELY OWNED	BE-36
2/8/1990 JC	OHN F KENNEDY INTL	NY	HERRING GULL				75946	BUS	BUSINESS	L-1011-500
2/8/1990 UI	NKNOWN	CA	UNKNOWN BIRD				79422	BUS	BUSINESS	C-208
2/9/1990 UI	NKNOWN		UNKNOWN BIRD				75984	UPS	UPS AIRLINES	B-757-200
2/10/1990 JC	OHN F KENNEDY INTL	NY	MALLARD		20	175	70238	DLH	LUFTHANSA	B-747
2/11/1990 UI	NKNOWN		UNKNOWN BIRD				73391	AAL	AMERICAN AIRLINES	B-767-200
2/13/1990 G	REATER PITTSBURGH	PA	UNKNOWN BIRD				73486	USA	US AIRWAYS	B-737-300
2/14/1990 SA	ACRAMENTO INTL	CA	UNKNOWN BIRD		0		73390	UAL	UNITED AIRLINES	B-737
2/19/1990 RC	OBT J MILLER AIR PARK	NJ	WHITE-TAILED DEER	Night	0		79452		PRIVATELY OWNED	PA-28
2/22/1990-47		NJ AL	GULLS	Day			-50287	GOV	GOVERNMENT	CV-580.

http://wildlife-

.

Summary



Reverse thinking and start with the data



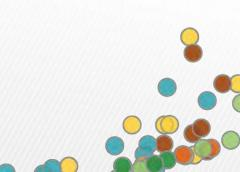
Exploit the power and avoid the pitfalls of the Human Visual system



Visual Analysis is a cycle not an end point



Keep it simple



www.tableausoftware.com/acade mic



