Personalization of Politics between Television and the Internet:

Leader Effects in the 2013 Italian Parliamentary Election

Diego Garzia

University of Lucerne

Abstract. Previous research has proven reluctant in systematically addressing the role played by television exposure as a driver of personalization in voting behaviour. Similarly, the relationship between the rise of Internet-based political communication and the personalization trend has been under-investigated so far. This paper addresses these empirical questions through an analysis of Italy — an ideal case for the study of the personalization of politics and its relationship with political communication. The results, showing the dominance of leader effects among voters strongly exposed to television and a somewhat differentiated impact on Internauts, are tested for their robustness across a wide range of alternative operationalizations of dependent and independent variables. By looking at leader effects across different audiences, this paper elaborates on the missing link between electoral research and political communication, and it eventually speaks to the broader question of how important is media for the outcome of contemporary democratic elections.

^{*} Paper prepared for delivery at the 4th "Internet, Politics, and Policy" Conference, Oxford Internet Institute, 22-23 September 2016

Introduction

In recent years, a growing number of academic studies have concentrated on the increasingly tighter relationship between personality and the functioning of representative democracy, with a particular interest on the process of *personalization of politics* (McAllister, 2007). According to Rahat and Sheafer (2007), the personalization of politics should be seen as a *process*, in which "the political weight of the individual actor in the political process increases over time, while the centrality of the political group (i.e., political party) declines" (Rahat and Sheafer, 2007: 65). Similarly, Karvonen (2010: 4) puts at the core of his personalization hypothesis the notion that "individual political actors have become more prominent at the expense of parties and collective identities".

The growing importance of individuals *vis-à-vis* groups in the political process has been put under scrutiny under multiple perspectives by political scientists. Previous research on the topic can nonetheless be summarized into three major categories, dealing in turn with political institutions (i.e., parties and electoral systems), political communication, and citizens' patterns of voting behaviour (Karvonen, 2010). Indeed, the personalization of politics can be conceived as the cumulative effect of the changes occurring in the reciprocal relationships between the main actors of contemporary democratic politics: parties, media, and voters (AUTHOR). Institutional analyses have stressed the growing importance of leaders within their own parties' structures (Poguntke and Webb, 2005). The increasing centrality of political leaders in contemporary post-bureaucratic parties has been shown to bear strong effects also on patterns of political and electoral competition. Previous research provides evidence that the transformation undergone by political parties in the last decades has fostered the role of individual leaders in driving voters' feelings of closeness to the party (AUTHOR) and, eventually, their voting behaviour (Lobo, 2008). Also political

modern electoral campaigns have emphasized the increased visibility of political leaders as well as their crucial role in conveying party messages to the public at large (Swanson and Mancini, 1996; Mazzoleni and Schulz, 1999; Kriesi, 2012). Yet, not much is known about the relationship between changing patterns of political communication and the electoral effect of party leader evaluations at the individual level. In particular, the role played by television exposure as a vehicle of personalization in voting behaviour, as well as the relationship between the rise of Internet-based political communication and the personalization trend have so far been widely under-researched.

This paper addresses these empirical questions through a case study of the Italian parliamentary election of February 2013. As a matter of fact, Italy provides an ideal case for the study of the personalization of politics and its relationship with political communication (Campus, 2010). Initially unfolded in the early 1990s as a result of party system breakdown and the simultaneous "entrance in the field" of media tycoon Silvio Berlusconi, personalization has heavily characterized the last two decades of Italian politics. In spite of their pivotal role in both party structures (Calise, 2000) and political communication (Mazzoleni, 1996), only a few studies investigated systematically the impact of party leaders on Italians' electoral behaviour (Venturino, 2000; AUTHOR; Bellucci et al., 2015). A pervious longitudinal study found relatively strong evidence of the link between the progressive personalization of party structures and increasing leader effects on voting behaviour (AUTHOR). In contrast, the relationship between media change and personalization in voting behaviour has never been systematically measured. In other words, Italian voters might have come to vote increasingly on the basis of personality, but it remains yet unknown to what extent they did so as a result of widespread exposure to televised political information. Within this context, the 2013 election stands as a potentially crucial point. Eventually, the historical dominance of television as the main source of political

information for the electorate writ large is counterbalanced by the emergence of the Internet (Bentivegna and Ceccarini, 2013). This development is paralleled by the massive instant-success of Beppe Grillo's Internet-based *Five Star Movement* at the expense of "traditional" parties. The extent to which these two phenomena relate to each other, however, is currently a matter of debate (Barisione *et al.*, 2014).

By looking at electoral effect of political leaders across different audiences, this paper elaborates on what has been the missing link in electoral research on party leader effects, while also speaking to the broader question of how important is the media for the outcome of contemporary democratic elections. The paper is structured as following. The next section reviews the few available works from the international literature dealing with the connection between exposure to old and new media and leader effects on voting. It then moves to an empirical assessment of these relationships in the context of the 2013 Italian parliamentary election. The analysis investigates the importance of leaders in the voting calculus across voters' degrees of television exposure and political activity on the Internet. The results, showing the dominance of leader effects among voters strongly exposed to television and a somewhat differentiated impact on Internauts, are tested for their robustness across a wide range of model specifications and alternative operationalizations of dependent and independent variables. The final section discusses the major implications of the findings and concludes with an agenda for future research in the field.

Personalization of Politics between Television and the Internet

It is no doubt that the changing structure of mass communications in the second half of the twentieth century has been central in emphasizing the role of political leaders at the expense of parties, making the latter "more dependent in their communications with voters on the essentially visual and personality-based medium of television" (Mughan, 2000: 129). The

tight link between the rise of television and the personalization of politics has been customarily put forward in the existing scholarship on the topic (Druckman, 2003; Lenz and Lawson, 2011). Television-based political communication accentuates personality factors at the expense of substantive programmatic goals (Sartori, 1989). Because of its power to present images, it is easier for television to communicate political information through physical objects such as candidates and party leaders rather than through more abstract entities like political parties, manifestos or ideologies (Hayes, 2009). By calling attention to some features of the political competition while ignoring others, television news influence "the standards by which governments, presidents, and candidates for public office are judged" (Iyengar and Kinder, 1987: 63). Apart from affecting the way in which candidates are judged, news attention also increases their perceived importance (Miller and Krosnick, 2000). In this sense, the inner logic of televised political communication – along with the rise of the medium itself as the chief source of political information for the predominant majority of citizens – has been deemed largely responsible for the growing relevance of personality evaluations in voters' electoral calculus across the last decades. Yet, the link between patterns of televised political information and changes in voting behaviour has received only limited attention in the empirical literature so far.

As of today, most research in this field has consisted of single country studies, and focused mainly on the US. In their seminal analysis of the 1980 US presidential election, McLeod *et al.* (1983) show that television reliant voters were those with the highest likelihood among the general voting population to rely on candidate image characteristics while casting their vote. Keeter's (1987) longitudinal analysis of American National Election Study (ANES) data from the period 1952-1980 supports McLeod *et al.*'s findings, and concludes that "television has facilitated and encouraged vote choices based upon the personal qualities of candidates" (Keeter, 1987: 344). Holian and Prysby (2014) further

extend the time frame of the analysis up to 2012, and again find strong effects of television exposure on patterns of candidate-centred voting behaviour.

Contrary to the US, European scholarship has been surprisingly reluctant to address this issue until very recently. Amongst the few available works on the topic, Mughan's (2000) study of British elections represents the first systematic contribution, and it supports the notion increasing use of television for political information contributes to greater leader effects. These conclusions, however, find only partial support in Rico's (2014) analysis of three Spanish elections, and no support whatsoever in Elmelund-Præstekær and Hopmann's (2012) study of Danish local elections. Takens *et al.*'s (2014) analysis of the Dutch election of 2010 provide more convincing evidence in support of the link between exposure to political information on television and personalization of voting behaviour. So far, only one study by Gidengil (2011) tackled the issue in a comparative perspective – albeit with inconclusive results due to the acknowledged limitations within the available data.

An important deficit in the extant personalization of politics literature lies with its general lack of interest concerning the dramatic changes that have occurred in the media landscape in recent years. There cannot be any doubt that the advent of the Internet has profoundly altered the way political information is produced and digested by the wider public at election time (Sudulich *et al.*, 2014). Against this background, however, there is very little received wisdom when it comes to the relationship between Internet usage and the determinants of electoral choice. At first, the growth of the Internet and social media has sparked interest in its impact on increasing political engagement and participation, either directly, e.g., encouraging them to participate, or indirectly, e.g., providing citizens with the necessary information to participate (Norris, 2000). Indeed, consumption of political information on the Internet has been shown to bear a positive impact on broadly-defined

patterns of political engagement (for a review, see: Boulianne, 2009) as well as more specific patterns of electoral participation (Tolbert and McNeal, 2003; Bond *et al.*, 2012).

When it comes to the relationship between exposure to political information on the Internet and individual-level patterns of voting behaviour, the scant available literature fails to carry unequivocal indications. On the one hand, one notes that the interactive possibilities offered by the Web, and in particular by social media, now allow voters to follow candidates' activity on a daily basis. Candidates have been granted the chance to bypass the role of parties as political intermediaries and "personalize" their relationship with voters through direct communication. On the other hand, however, it has been shown that "online election news seekers are...more likely to look to policy issues to determine their vote choice" (Gibson and McAllister, 2006: 256). Internet users' stronger propensity to vote based on issues would seem to be paralleled by a weakening impact of personality evaluation. Holian and Prysby (2014) are the first to explore the relationship between Internet usage and the attitudinal factors underlying voters' choice. Their empirical study of 2012 ANES data shows that online news seekers are systematically less likely to base their voting decision on candidates' personality assessments as compared to television viewers. As of today, this study represents the single major contribution to this topic.

The lack of systematic evidence on the relationship between Internet usage and leader effects resonates with a broader – and yet largely unanswered – question. What features of the Internet are potentially responsible for changes in voting behaviour? European scholarship has so far concentrated on Web 2.0 platforms, with a growing interest on social media like Twitter (Ceron *et al.*, 2014) and online Voting Advice Applications (VAAs). ¹

¹ Voting Advice Applications are increasingly popular websites that help users casting a vote in elections by comparing their policy preferences on major issues with the programmatic stances of political parties and candidates. Successful examples of long-standing VAAs include the Dutch *StemWijzer*, the German *Wahl-O-Mat*, and the Swiss *smartvote*.

The existing literature supports the notions that VAAs foster turnout (Dinas *et al.*, 2014) and "prime" issues at the expense of personality evaluations in the individual voting calculus (Walgrave *et al.*, 2008). Besides this emerging strand of scholarship, however, the European case highlights the virtual absence of systematic studies connecting voters' exposure to Internet-based political information and leader effects on voting.

Media Exposure and Leader Evaluations

The Italian case represents a crucial case for the mediatization of politics and its links with the processes of party transformation and electoral change. In this respect, the collapse of the old partitocrazia in the early 1990s stands as a key point of departure for the wide-ranging political developments that unfolded throughout the last two decades. The disappearance of virtually all the parties that populated the centre-right side of the political spectrum since the end of WW2 produced the most appropriate conditions for new competitors to enter the field. In 1994, media tycoon Silvio Berlusconi established his own personal party, Forza Italia. His entrance in the political scene ignited a severe acceleration to the process of personalization of Italian politics (Campus and Pasquino, 2006). As a man who personally owned a media empire, and being himself highly adept in the language of television, Berlusconi would soon set a standard for personal campaigning with no comparable precedents in modern mass democracies (Calise, 2005). Indeed, the unforeseeable triumph of Forza Italia in the 1994 election made the other parties increasingly dependent on television, for it immediately seemed clear that "no party could remain in the contest without heavy use of mass communication channels" (Mazzoleni, 1996: 200). This process of transformation found its climax during the 2008 campaign, when the political supply reached unparalleled levels of personalization due to the choice of the main centre-left party, *Partito Democratico*, to center its electoral strategy on the figure of its leader and prime-ministerial candidate, Walter

Veltroni (Barisione e Catellani, 2008). This party-led development unfolded in parallel with the progressive expansion of television as the main source of political information for the Italian electorate. Whereas in 1990 "only" two thirds of the electorate resorted primarily to television for political information, in less than twenty years this proportion went up to reaching almost four voters out of five (see Figure 1).

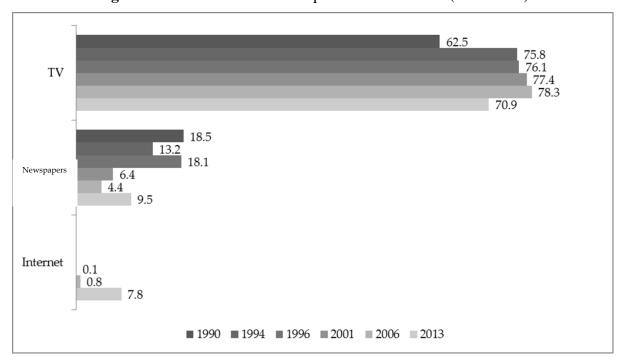


Figure 1. Voters' main source of political information (1990-2013)

Source: ITANES Series (1990-2013)

The data presented in Figure 1 makes a strong case for the relevance of the 2013

Italian election as a case study. First, it represents the first instance of decline of television

(i.e., minus 7 percent between 2008 and 2013). Secondly, and most importantly to the purposes of this paper, because television's decline is paralleled by the entrance of the Internet into the game – now representing the major source of political information to almost 8 percent of eligible voters – the figure being 10 percent across those who actually cast a vote.

The simultaneous growth of Internet at the expense of television relates in fascinating ways to the outcome of an election that witnessed the massive decline of traditional parties at the advantage of a brand-new (and by then almost entirely Internet-based) political movement. Albeit with a much smaller margin than forecast, the winning coalition was the centre-left led by Pier Luigi Bersani, with 29.6 per cent of the valid votes, while Berlusconi's centre-right coalition gained 29.2 per cent of the votes. In other words, the two "traditional" coalitions obtained less than 60 percent of the valid votes together (as compared to 84 percent in 2008 and 99 percent in 2006). The biggest surprise was Beppe Grillo's Five Star Movement with 25.6 per cent of the votes – which made it the third political force in the country and the most electorally successful newcomer of Italian political history (Biorcio, 2013). Although an analysis of the organizational features of Grillo's movement lie beyond the scope of this article, it is worth reminding that – unlike its traditional counterparts – the Five Star Movement originates as a by-product of Grillo's personal blog and still relies to a large extent to the Web as its key organizational resource (for an extensive discussion, see: Bordignon and Ceccarini, 2013).

The empirical analysis that follows will make use of the Italian National Election Study (ITANES) post-electoral survey. This is a nationally representative multistage sample conducted through face-to-face interviews/CAPI (N=1508). In order to segment voters by their level(s) of media exposure, I am able to rely on objective measures as derived from the ITANES questionnaire. Due to the well-known overestimation issue in self-assessments of exposure to political news (Prior, 2009), I will segment voter on the basis of their amount of hours of television viewing per day. This measure has been shown to serve as a safe proxy for exposure to televised political information (Freedman and Goldstein, 1999). Frequency distributions for the entire sample of respondents are presented in Table 1.

Table 1. Daily exposure to Television

	%	Cumulative %	
Not at all	2.1	2.1	
0 to 30 minutes	3.1	5.2	
30 minutes to 1 hour	10.9	16.1	
1 to 2 hours	27.3	43.4	
2 to 3 hours	29.2	72.6	
3 to 4 hours	15.0	87.6	
4 to 5 hours	6.4	94.0	
5 to 6 hours	3.0	97.0	
More than 6 hours	2.8	99.8	
DK/NA	0.2	100.0	

As no comparable measure for Internet usage is unfortunately available in the ITANES dataset, the analysis will resort to the battery on political activity on the Internet. All respondents that report to have performed at least one among the six political activities featured in the battery are included among the respondents politically active on the Internet. As shown in Table 2, it is interesting to observe that, among all possible political activities on the Web, voters resorted mostly to "watching video content".

Table 2. Patterns of political activity on the Internet

%
17.7
16.2
14.2 12.2
8.6
6.2
28.7

On the bases of these frequency distributions, a two-fold typology of informational sources is presented in Table 3.² As about one third of the respondents can be considered politically active on the Web, I partitioned the television viewership variable in a way that the high exposure sub-group (i.e., three or more hours per day) equals in size that of politically active on the Internet. This partitioning scheme has the noteworthy advantage of isolating in an almost perfect way the two audiences of interest, with 25 percent of respondents reporting heavy exposure to television and no political activity on the Internet, 23 percent with comparatively lower exposure to television but politically active on the Internet, and only a negligible proportion (around 4 percent) of respondents heavily exposed to television and politically active on the internet at the same time.

Table 3. Television exposure and patterns of political activity on the Internet

TV Exposure Web	Low	High	Total
No	47.9%	23.4%	71.3%
(N)	(722)	(353)	(1075)
Yes	24.9%	3.8%	28.7%
(N)	(375)	(58)	(433)
Total	72.8%	27.2%	100%
(N)	(1097)	(411)	(1508)

² It is worth highlighting that these groups vary rather substantially in terms of socio-demographic characteristics. Heavy television users are significantly older and less educated than the sample mean, with political Internauts being significantly younger and more highly educated. However, no statistically significant difference would appear in terms of degrees of political interest across subgroups.

Moving to the measurement of voters' evaluation of leaders, the analysis will rely on politically relevant *personality traits*.³ A wide body of available works support the idea that the traits used to evaluate politicians are limited in number and tend to load onto a few general categories (Bittner, 2011). The ITANES series conforms to the close-ended trait battery developed in 1980 by the ANES (Kinder *et al.*, 1979). Respondents are thus asked whether they perceive each of the major coalition's leader to be *competent*, *honest*, *empathic*, and a *strong leader*. In order to assess the overall impact of leaders' personality on voters' electoral calculus, their evaluation of coalition leaders will be measured through an additive personality trait index ranging, for each individual respondent, from '0' (leader is credited with no single characteristic) to '1' (leader is credited with all four characteristics).⁴

According to the data presented in Table 4, the respective coalitions' leaders differ sharply in terms of perceived personality characteristics. Especially noteworthy are the rather low values relative to Berlusconi's honesty, Bersani's leadership strength and Grillo's competence. Most important to the purposes of the analysis, however, is the overall score on the personality trait index, which witnesses both Bersani and Grillo enjoying a substantial advantage (.59) *vis-à-vis* the long-term centre-right leader Berlusconi (.49). If broken down by respondents' patterns of media consumption, mean values of the personality trait index provide a few key findings. While respondents' evaluation of centre-left leader Bersani does not seem to differ across levels of television consumption and patterns of political activity on

_

³ The use of personality traits in place of thermometer score evaluations relies on the idea set forth by Fiorina (1981) that the thermometer might also be capturing factors such as retrospective judgments, party influence, issue positions and so on, leading him to conclude that "[n]o one knows what thermometer scores measure" (Fiorina, 1981: 154).

⁴ Respondents have been asked to rate each political leader on the four traits on a 4-point scale ranging from 'not at all' to 'very much'. Each variable has then been dichotomized: '0' stands for 'not at all' and 'not very much', '1' stands for 'fairly much' and 'very much'.

the Internet, both Berlusconi and Grillo appear to enjoy a strong competitive advantage across heavy television viewers and political Internauts respectively.

Table 4. Leaders' personality traits and overall score on the additive personality trait index

	Bersani Centre-Left Coalition	Berlusconi Centre-Right Coalition	Grillo Five Star Movement
Leadership	.36	.81	.68
Competence	.73	.61	.40
Honesty	.68	.19	.61
Empathy	.58	.39	.68
Additive Personality Trait Index			
All Respondents	.59	.49	.59
By Level of TV Consumption			
Low	.59	.47*	.60
High	.59	.56*	.56
By Political Activity on the Web			
Politically Inactive	.58	.50	.54*
Politically Active	.61	.47	.70*

Note: asterisks signal that the t-test of paired means is significant at the .001 level (two-tailed)

Analysis

The dependent variable of the analysis is vote choice. Due to the central position granted to electoral coalitions by the current Italian electoral law, the analysis will focus on *coalition* rather than *party* choice throughout the analysis. In the light of the election results, which saw the three major coalitions awarded with more than 80 percent of the popular vote, I will

model voting as a four-fold choice between Bersani's centre-left coalition, Berlusconi's centre-right coalition, Grillo's Five Star Movement, and minor parties/coalitions.⁵

In order to assess the impact of voters' evaluation of party leaders' personality on their patterns of vote choice, I resort to regression analysis. This allows testing the direct relationship between the two variables while taking into account all other factors potentially influencing voting choice. Modelling strategy and the comprehensive set of covariates included in the analysis rely on the *valence politics* literature (Clarke *et al.*, 2004). Controls include respondents' long-term ideological orientations (measured though self-placement on the left-right scale), their retrospective assessment of the state of the economy in the country, and whether the coalition voted for is considered the best at solving the most important issue in the country, plus controls (i.e., educational level, region of residence and frequency of church attendance). Age and gender are also included, in order to control for sociodemographic differences between heavy television viewers and political Internauts.

Table 5 provides a detailed report of the performance of the various variables in predicting vote for each of the main coalitions. The dominance of leader evaluations as drivers of vote choice in the 2013 election is further highlighted in Figure 2, where the estimated effect of key variables is summarized by means of predicted probabilities of casting a vote for a given coalition moving from the minimum to the maximum value of the predictor of interest (with all other variables included in the model set at their mean value).

_

⁵ As the analysis deals with the determinants of vote choice, I will leave aside respondents who abstained as well as those who picked the 'did not vote', 'do not know' or 'no answer' response options. In turn, this lowers the number of cases included in the regression analysis down to N=950.

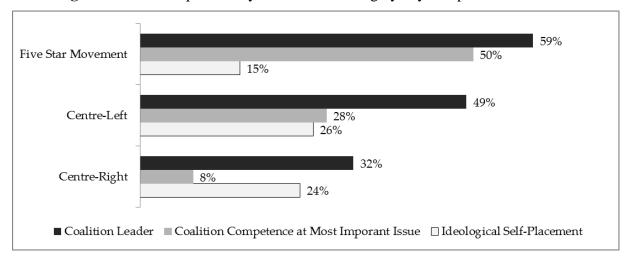
Table 5. The determinants of vote choice in the Italian election of 2013

	Vote			
	Centre-Left Coalition (Bersani)	Centre-Right Coalition (Berlusconi)	Five Star Movement (Grillo)	
Coalition Leaders				
Pierlugi Bersani	2.76***	-3.11***	-3.27***	
G	(.44)	(.65)	(.53)	
Silvio Berlusconi	81	4.01***	.27	
	(.43)	(.75)	(.55)	
Beppe Grillo	-1.41***	.81	3.85***	
	(.38)	(.59)	(.58)	
Ideology (Ref.: No L-R Self-Placement)				
Centre-Left	1.28**	66	-1.31**	
Contro Edji	(.41)	(.80)	(.47)	
Centre-Right	74	2.62***	.10	
ceime m	(.47)	(.77)	(.54)	
Best Coalition at Most Important Issue				
Italia Bene Comune	1.23***	-1.98*	-1.27**	
	(.32)	(.83)	(.41)	
Centre-Right Coalition	-1.61**	1.57*	.39	
<u> </u>	(.62)	(.73)	(.81)	
Movimento 5 Stelle	-2.04***	.11	2.26***	
	(.42)	(.83)	(.46)	
Other	53	56	36	
	(.32)	(.56)	(.43)	
Retrospective Economic Evaluations	31	.64	.36	
•	(.84)	(1.19)	(.99)	
Gender	01	46	.14	
	(.24)	(.38)	(.29)	
Educational Level	.79	-1.59	75	
	(.51)	(.82)	(.61)	

		Vote	
	Centre-Left Coalition (Bersani)	Centre-Right Coalition (Berlusconi)	Five Star Movement (Grillo)
Age (Ref.: 65+)			
18-24	-1.77***	.92	2.36***
	(.50)	(.81)	(.61)
25-34	-1.60***	.69	2.45***
	(.44)	(.68)	(.57)
35-44	-1.10*	.81	1.55**
	(.43)	(.67)	(.58)
45-54	-1.03**	24	1.62**
	(.38)	(.60)	(.51)
55-64	-1.11**	.20	1.61**
	(.38)	(.58)	(.53)
Region of Residence (Ref.: South)			
North-West	.37	.07	54
	(.34)	(.54)	(.41)
North-East	.69	-1.36*	72
	(.43)	(.66)	(.50)
Red Belt	0.70*	27	-1.11**
	(.34)	(.56)	(.43)
Center	.17	61	25
	(.40)	(.68)	(.46)
Church Attendance	-1.41**	1.22	1.10
	(.46)	(.75)	(.57)
Constant	64	-2.21*	-1.47
	(.64)	(1.08)	(.82)
Pseudo R-Squared	.48	.5	0
Log-likelihood	-247.52	-452	
N	704	70	

Note: First column's coefficient are from a binomial logit (centre-left vs. all other coalition voting). Centre-right coalition and Five Star Movement analysis is a multinomial logit with centre-left coalition as the reference category. Other party voting is included in the multinomial logit analysis but coefficients not displayed in table. *** $p \le .001$; ** $p \le .01$; * $p \le .05$

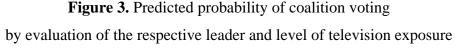
Figure 2. Predicted probability of coalition voting by key independent variables

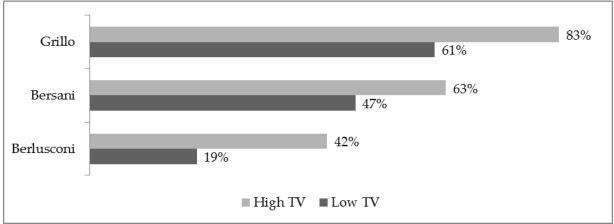


After having assessed the dominance of leaders in the respondents' voting calculus, the analysis now turns to answering the central questions of this study, focusing on the relationship between leader effects and, in turn, patterns of television exposure and political activity on the Internet. To do so, I follow the analytical strategy employed by Holian and Prysby (2014) in their analysis of leader effects by levels of media exposure based on ANES 2012 data. That is, I replicate the analysis presented in Table 5 on split-samples (i.e., low *vs.* high levels of television consumption, politically inactive on the Internet *vs.* politically active on the Internet). As logistic coefficients from split-sample estimations are not straightforwardly comparable in magnitude, I only report the changes in predicted probabilities of coalition voting moving from the minimum to the maximum value of each leaders' personality trait index while keeping all other variables in the model set at their means.

Findings from Figure 3 are strongly in line with expectations. The effect of coalition leader evaluations on voting is systematically stronger for those heavily exposed to television. This is especially the case for voters of Berlusconi's coalition, who appear to rely on their evaluation of the leader twice as much if heavily exposed to television as compared

to those reporting comparatively lower patterns of television exposure. This finding comes by and large as no surprise, given the much higher popularity of Berlusconi across heavy TV viewers (see Table 4). Ratios of leader effects across television viewership groups are less spectacular in the cases of Grillo's movement as well as Bersani's coalition, but they witness nonetheless convincingly the stronger importance of leader evaluations for those voters more heavily exposed to television.⁶





Findings from the Internet analysis are presented Figure 4. Politically active citizens voting for established parties would seem to pay less attention to leaders' personality within their voting calculus. This appears to be especially the case for voters of the centre-right coalition. According to the results of the simulation stemming from the multinomial regression analysis, coalition leader's evaluation turns even insignificant across the group of politically active on the Internet. While this is not the case for centre-left voters, one notes nonetheless that coalition leader Bersani matters roughly twice as much for those *not* active

-

⁶ Previous contributions highlighted that Grillo's popularity, already high among Internauts, grew exponentially among television viewers throughout the 2013 campaign as a result of the progressive *hybridization* of the Italian media system (Barisione *et al.*, 2014).

on the Internet. The most interesting finding of this analysis, however, comes from the case of Five Star Movement voters. Here, party leader Grillo would appear to matter *more* for those politically active on the Web. Taken together, these findings hint at a suggestive interpretation by which leader effects do not depend on the main source of information *per sé*. Their magnitude would rather seem to interact with the characteristics of the political parties and their respective relationships with old as well as new media. Leaders of more traditional political formations that rely mostly on television for political communication matter more to those voters heavily exposed to television. In turn, their lack of appeal to political Internauts might explain the smaller importance within their voting calculus, and account in turn for the strong effect of Beppe Grillo on this segment of voters.

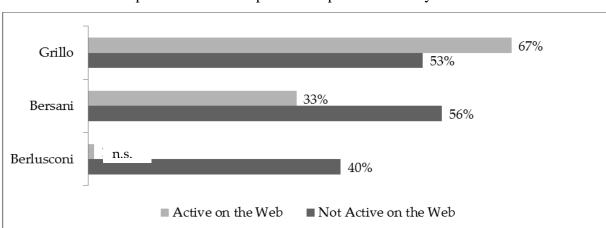


Figure 4. Predicted probability of coalition voting by evaluation of the respective leader and patterns of political activity on the Internet

Robustness

To test the robustness of these findings to model specification and variable measurement, I performed extensive robustness tests. First, I tested a different operationalization of the dependent variable with party votes in place of coalition votes (Table A.1 in Appendix). Second, I tested a different measurement of coalition leaders' evaluation by replacing the

additive personality trait index with leaders' thermometer scores (Table A.2). Third, I re-run all models with a three-fold segmentation of exposure to television (i.e., low, medium, and high exposure) (Table A.3). Fourth, I tested the robustness of the results against different measurements of political activity on the Internet, by excluding one activity at the time from the index (Table A.4). In all but one instance, the results of the robustness tests confirmed those presented in Figures 3 and 4.8

Discussion and Conclusions

This paper looked into a key development of the democratic process in Italy and beyond – the personalization of politics. While previous works tackled the role played by party change in driving the personalization of voting behaviour across time, this contribution focused on the part played by individual exposure to political information on different types of media in conditioning leader effects on voting. The analysis of the determinants of vote choice in the 2013 Italian election confirms the notion that individuals' evaluation of political leaders' personality is a key variable within their voting calculus. As to the relationship between leader effects on voting and media exposure, this paper contributes to the extant literature by supporting the idea that leader effects are somehow incited by heavy exposure to television. Insofar as television is (at least partly) responsible for the personalization of voting behaviour, can the Internet be considered a medium capable of affecting such trend? The answer that can be derived from the empirical results is two-fold, and it depends on the type of parties for which people cast their vote. Indeed, the leader would seem to matter *less* to Internauts voting for traditional parties while it does *more* so to those of them voting for the

⁷ Unfortunately, it was not possible to estimate the effect of coalition leader evaluations on single-activity-based subgroups of Internauts due to the very low number of cases.

⁸ When testing the model on party rather than coalition choice, Berlusconi appeared somewhat *less* important to respondents heavily exposed to television.

(largely online-based) Five Star Movement. This intrinsically unsurprising conclusion hints nonetheless at a potential political development of utmost relevance. In a way similar to how Berlusconi gathered personal popularity and electoral influence through television, forcing all his political competitors to surrender to his media logic accordingly, Grillo might be paving the way for traditional parties and their respective leaders to "invade" the online arena. The political communication of current Italian Prime Minister, Matteo Renzi, has been proved to be a telling example in this respect (Bordignon, 2014). In turn, this supports a fascinating idea by which rather than depersonalizing politics, Internet itself might provide parties and leaders with a new arena to actually foster patterns of political personalization.

Further research in this domain appears urgently needed, also in view of the foreseeable growth of the Internet as the (potentially) most important source of political information for citizens. In answering this question, future research will also be able to address the wide range of tools through which political information is made available by the Internet. If the Internet is to be held accountable for changes in patterns of voting behaviour, what are the features to drive this development? On the one hand, the Internet has proven its capability of "bringing the written word back in" as all newspapers become equally available to every Internet user (Morris, 1999). In a similar vein, personality-based dynamics that originate in television have found in the Web a fertile ground. According to the results presented in this analysis, most of the political activity on the Internet consists in watching video content. While candidates and political leaders' video content is widely present – and increasingly so – on the Internet through social media and YouTube video channels (Gibson and McAllister, 2011), YouTube itself has been shown to have turned from "an innovative source of news and political information to one more hospitable to mediated information produced by media corporations" (May, 2010: 501). At the same time, however, the interactive possibilities of social media have highlighted the possibility for voters to connect

horizontally, thus reviving classic theories of social influence and interpersonal intermediation on vote choice (Miller *et al.*, 2015). Finally, Web 2.0 technologies may introduce novel (and yet uncharted) dynamics by offering "more detailed information [that] can be customized to a greater extent" (Prior 2005: 579). The comparative assessment of – not necessarily – conflicting hypotheses will help getting towards an as of now lacking systematic theory of Internet effects on voting behaviour. As a point of departure, such a theory might find useful a two-fold conceptualization of the Internet's informational features, pitting *old media online* (i.e., newspapers and television broadcasters) against *new media online* (e.g., social media and VAAs) as a way to isolate their potentially different impact on voting. The theoretical development will certainly benefit from a more comparative focus, with research also taking into account less peculiar party systems (for instance, where television is not by and large "owned" by one of the main political actors and the Internet is not "home" of the organizational structure of another) and contexts (for instance, countries where television is a less powerful source of political information and/or Internet is a more powerful source). ¹⁰

Finally, the results presented in this paper call for explicitly longitudinal analyses able to take into account the intervening role of party transformation in the process of progressive personalization of elections. Thirty years ago, Meyrowitz (1985) made clear the practical impossibility of assessing the impact of old (as well as new) media in isolation with all other

-

⁹ Bentivegna and Ceccarini (2013) show that the figure for political discussion during the 2013 election campaign was 66% among citizens that used the Internet to get political information as compared to 45% for all others.

¹⁰ It is worth highlighting that Italy ranks third in the world when it comes to average daily television viewing time per person (http://www.statista.com/statistics/276748/average-daily-tv-viewing-time-per-person-in-selected-countries/) and amongst those in Europe where people uses the Internet the less (<a href="http://ec.europa.eu/eurostat/statistics-explained/index.php/File:Internet_use_and_frequency_of_use_by_individuals,_2013_(%25_of_individuals).png)

(political) variables. While previous works have documented the relationship between the "fourth information revolution" and the transformation of party organizations (Bimber, 2003; Mancini, 2015), the initial results presented here highlight the crucial need to integrate theories from both political communication and party research into a "shared research agenda" (Amoretti and Roncarolo, 2016) for future analyses of electoral change at the individual level.

References list

- Amoretti, F.; Roncarolo, F. (2016). *Political Communication and Political Science*. Special Issue of *Italian Political Science (IPS)*.
- Barisione, M.; Catellani, P. (2008). "L'offerta personalizzata degli sfidanti". In ITANES (ed.), *Il ritorno di Berlusconi*. Bologna: Il Mulino.
- Barisione, M.,; Catellani, P.; Garzia, D. (2014). Tra Facebook ei TG. Esposizione mediale e percezione dei leader nella campagna elettorale italiana del 2013. *Comunicazione Politica* 14: 187-210.
- Bellucci, P.; Garzia, D.; Lewis-Beck, M. (2015). Issues and leaders as vote determinants. The case of Italy. *Party Politics*, 21: 272-283.
- Bentivegna, S.; Ceccarini, L. (2013). "Web, giovani e voto". In ITANES (ed.), *Voto amaro. Disincanto e crisi economica nelle elezioni del 2013*. Il Mulino, Bologna.
- Bimber, B. (2003). *Information and American democracy: Technology in the evolution of political power*. Cambridge: Cambridge University Press.
- Biorcio, R. (2013). "La sfida del Movimento 5 stelle". In ITANES (ed.), *Voto amaro. Disincanto e crisi economica nelle elezioni del 2013*. Il Mulino, Bologna.
- Bittner, A. (2011). *Platform or Personality? The Role of Party Leaders in Elections*. Oxford: Oxford University Press.
- Bordignon, F. (2014). Matteo Renzi: A 'Leftist Berlusconi' for the Italian Democratic Party?. *South European Society and Politics* 19: 1-23.
- Bordignon, F.; Ceccarini, L. (2013). Five stars and a cricket. Beppe Grillo shakes Italian politics. *South European Society and Politics* 18: 427-449.
- Bond, R.; Fariss, C.; Jones, J.; Kramer, A.; Marlow, C.; Settle, J.; Fowler, J. (2012). A 61-million-person experiment in social influence and political mobilization. *Nature* 489: 295-8.
- Boulianne, S. (2009). Does Internet use affect engagement? A meta-analysis of research. *Political Communication* 26: 193-211.
- Calise, M. (2000). Il partito personale. Roma/Bari: Laterza.
- Campus, D. (2010). Mediatization and personalization of politics in Italy and France: The cases of Berlusconi and Sarkozy. *The International Journal of Press/Politics* 15: 219-235.
- Campus, D.; Pasquino, G. (2006). Leadership in Italy: The changing role of leaders in elections and in government. *Journal of Contemporary European Studies* 14: 25-40.
- Calise, M. (2005). "Presidentialization. Italian Style". In T, Poguntke and P. Webb (eds.), *The Presidentialization of Politics. A Comparative Study of Modern Democracies*. Oxford: Oxford University Press.
- Ceron, A.; Curini, L.; Iacus, S.; Porro, G. (2014). Every tweet counts? How sentiment analysis of social media can improve our knowledge of citizens' political preferences with an application to Italy and France. *New Media & Society* 16: 340-358.

- Dinas, E.; Trechsel, A.; Vassil, K. (2014). A look into the mirror: preferences, representation and electoral participation. *Electoral Studies* 36: 290-297.
- Druckman, J. (2003). The Power of Television Images: The First Kennedy-Nixon Debate Revisited. *Journal of Politics* 65: 559-71.
- Elmelund-Præstekær, C.; Hopmann, D. (2012). Does television personalise voting behaviour? Studying the effects of media exposure on voting for candidates or parties. *Scandinavian Political Studies* 35: 117-140.
- Freedman, P.; Goldstein, K. (1999). Measuring media exposure and the effects of negative campaign ads. *American Journal of Political Science* 43: 1189-1208.
- Gibson, R.; McAllister, I. (2006). Does cyber-campaigning win votes? Online communication in the 2004 Australian election. *Journal of Elections, Public Opinion and Parties* 16: 243-63.
- Gibson, R.; McAllister, I. (2011). Do online election campaigns win votes? The 2007 Australian "YouTube" election. *Political Communication* 28: 227-44.
- Gidengil, E. (2011). "Voter Characteristics and Leader Effects". In K. Aarts, A. Blais & H. Schmitt (eds.), *Political Leaders and Democratic Elections*. Oxford: Oxford University Press.
- Hayes, D. (2009). Has television personalized voting behavior? *Political Behavior* 31: 231-260.
- Holian, D.; Prysby, C. (2014). *Candidate Character Traits in Presidential Elections*. Abingdon: Routledge.
- Iyengar, S.; Kinder, D. (1987). *News that matters. Television and American opinion*. Chicago: University of Chicago Press.
- Karvonen, L. (2010). *The personalisation of politics. A study of parliamentary democracies*. Colchester: ECPR Press.
- Keeter, S. (1987). The Illusion of Intimacy: Television and the Role of Candidate Personal Qualities in Voter Choice. *Public Opinion Quarterly* 51: 344-58.
- Kinder, D.; Abelson, R.; Fiske, S. (1979). "Developmental Research on Candidate Instrumentation: Results and Recommendations". Report Submitted to the Institute for Social Research, University of Michigan.
- Kriesi, H. (2012). Personalization of national election campaigns. *Party Politics* 18: 825-844.
- Lenz, G.; Lawson, C. (2011). Looking the part: Television leads less informed citizens to vote based on candidates' appearance. *American Journal of Political Science* 55: 574-89.
- Lobo, M. (2008). Parties and Leader Effects Impact of Leaders in the Vote for Different Types of Parties. *Party Politics* 14: 281-298.
- Mancini, P. (2015). Il Post-Partito. Bologna: Il Mulino.
- May, A. (2010). Who tube? How YouTube's news and politics space is going mainstream. *The International Journal of Press/Politics* 15: 499-511.

- Mazzoleni, G. (1996). "Patterns and Effects of Recent Change of Political Democracy in Italy." In D. Swanson & P. Mancini (eds.), *Politics, Media and Modern Democracy. An International Study of Innovations in Electoral Campaigning and Their Consequences.* Westport, CT: Praeger.
- Mazzoleni, G.; Schulz, W. (1999). "Mediatization" of politics: A challenge for democracy? *Political Communication* 16: 247-261.
- McAllister, I. (2007). "The personalization of politics". In R. Dalton & H-D. Klingemann (eds.), *The Oxford Handbook of Political Behaviour*. Oxford: Oxford University Press.
- McLeod, J.; Glynn, C.; McDonald, D. (1983). Issues and Images. The Influence of Media Reliance in Voting Decisions. *Communication Research* 10: 37-58.
- Meyrowitz, J. (1985). *No sense of place: The impact of electronic media on social behavior.* Oxford: Oxford University Press.
- Miller, J.; Krosnick, J. (2000). News media impact on the ingredients of presidential evaluations: Politically knowledgeable citizens are guided by a trusted source. *American Journal of Political Science* 44: 301-15.
- Miller, P.; Bobkowski, P.; Maliniak, D.; Rapoport, R. (2015). Talking Politics on Facebook Network Centrality and Political Discussion Practices in Social Media. *Political Research Quarterly*, online first.
- Morris, D. (1999). Vote.com: How Big-Money Lobbyists and the Media are Losing Their Influence, and the Internet is Giving Power to the People. Los Angeles: Renaissance Books.
- Mughan, A. (2000). *Media and the Presidentialization of Parliamentary Elections*. Basingstoke: Palgrave Macmillan.
- Norris, P. (2000). *A Virtuous Circle. Political Communication in Post-Industrial Societies*. Cambridge: Cambridge University Press.
- Poguntke, T.; Webb, P. (2005) (eds.). *The Presidentialization of Politics. A Comparative Study of Modern Democracies*. Oxford: Oxford University Press.
- Prior, M. (2005). News vs. entertainment: How increasing media choice widens gaps in political knowledge and turnout. *American Journal of Political Science* 49: 577-92.
- Prior, M. (2009). The immensely inflated news audience: Assessing bias in self-reported news exposure. *Public Opinion Quarterly* 73: 130-143.
- Rahat, G.; Sheafer, T. (2007). The personalization (s) of politics: Israel, 1949–2003. *Political Communication* 24: 65-80.
- Rico, G. (2014). "Political Sophistication and Media Consumption as Factors of Personalization". In M. Lobo & J. Curtice (eds.), *Personality Politics? The Role of Leader Evaluations in Democratic Elections*. Oxford: Oxford University Press.
- Sartori, G. (1989). Video-Power. Government and Opposition 24: 39-53.
- Sudulich, L.; Wall, M.; Baccini, L. (2014). Wired Voters: The Effects of Internet Use on Voters' Electoral Uncertainty. *British Journal of Political Science*, online first.

- Swanson, D.; Mancini, P. (1996) (eds.). *Politics, media, and modern democracy. An International Study of Innovations in Electoral Campaigning and Their Consequences.* Westport, CT: Praeger.
- Takens, J.; Kleinnijenhuis, J.; van Hoof, A.; van Atteveldt, W. (2014). Party leaders in the media and voting behaviour. Priming rather than learning or projection. *Political Communication*, online first.
- Tolbert, C.; McNeal, R. (2003). Unraveling the effects of the Internet on political participation? *Political Research Quarterly* 56: 175-85.
- Venturino, F. (2000). La personalizzazione della politica italiana. Il ruolo dei leader nelle elezioni del 1996. *Rivista Italiana di Scienza Politica* 20: 295-328.
- Walgrave, S.; Van Aelst, P.; Nuytemans, M. (2008). 'Do the vote test': the electoral effects of a popular vote advice application at the 2004 Belgian elections. *Acta Politica* 43: 50-70.

APPENDIX A. Detailed estimation procedure for robustness tests

Table A.1. Different operationalization of the dependent variable (party rather than coalition votes)

	Partito Democratico (PD)	Popolo delle Libertá (PdL)	Five Star Movement
Level of TV Exposure			
Low	36%	16%	55%
High	46%	7%	84%
Politically Active on the Web			
Low	46%	36%	48%
High	22%	n.s.	63%

Table A.2. Different operationalization of leader evaluations (thermometer rather than trait index)

	Centre-Left Coalition	Centre-Right Coalition	Five Star Movement
Level of TV Exposure			
Low	79%	79%	95%
High	98%	99%	96%
Politically Active on the Web			
Low	89%	86%	94%
High	70%	77%	98%

Table A.3. Three categories of TV viewership (% of respondents in the sample in parentheses)

	Centre-Left Coalition	Centre-Right Coalition	Five Star Movement
Low (43.4%)	39%	58%	63%
Medium (29.2%)	n.s.	23%	42%
High (27.2%)	68%	26%	83%

Table A.4. One-by-one exclusion of items from the measurement of political activity on the Internet

	Centr Coal	e-Left ition		-Right ition	Five Move	
	Min.	Max.	Min.	Max.	Min.	Max.
Not Active on the Internet	[55%	57%]	[36%	42%]	[52%	54%]
Active on the Internet	[29%	35%]	[n.s.	n.s.]	[64%	70%]

APPENDIX B.Descriptive statistics of independent variables included in the regression analysis

	N	Min.	Max.	Mean	St. Dev.
Coalition Leaders Trait Index					
Pierluigi Bersani (Centre-Left)	868	0	1	0.63	0.33
Silvio Berlusconi (Centre-Right)	896	0	1	0.48	0.33
Beppe Grillo (Five Star Movement)	746	0	1	0.62	0.36
Ideology					
No Self-Placement	950	0	1	0.09	0.29
Centre-Left	950	0	1	0.58	0.49
Centre-Right	950	0	1	0.33	0.47
Best Coalition at Most Important Issue					
Centre-Left	950	0	1	0.25	0.43
Centre-Right	950	0	1	0.13	0.34
Five Star Movement	950	0	1	0.14	0.35
Other	950	0	1	0.14	0.35
Retrispective Economic Evaluations	950	0	1	0.11	0.15
Age Category					
18-24	950	0	1	0.09	0.29
25-34	950	0	1	0.14	0.35
35-44	950	0	1	0.15	0.35
45-54	950	0	1	0.19	0.39
55-64	950	0	1	0.20	0.40
65+	950	0	1	0.23	0.42
Gender (Female)	950	0	1	0.49	0.50
Educational Level	950	0	1	0.43	0.25
Region of Residence					
North-West	950	0	1	0.27	0.44
North-East	950	0	1	0.13	0.34
Red Belt	950	0	1	0.21	0.40
Center	950	0	1	0.15	0.36
South	950	0	1	0.24	0.43
Frequency of Church Attendance	950	0	1	0.35	0.27